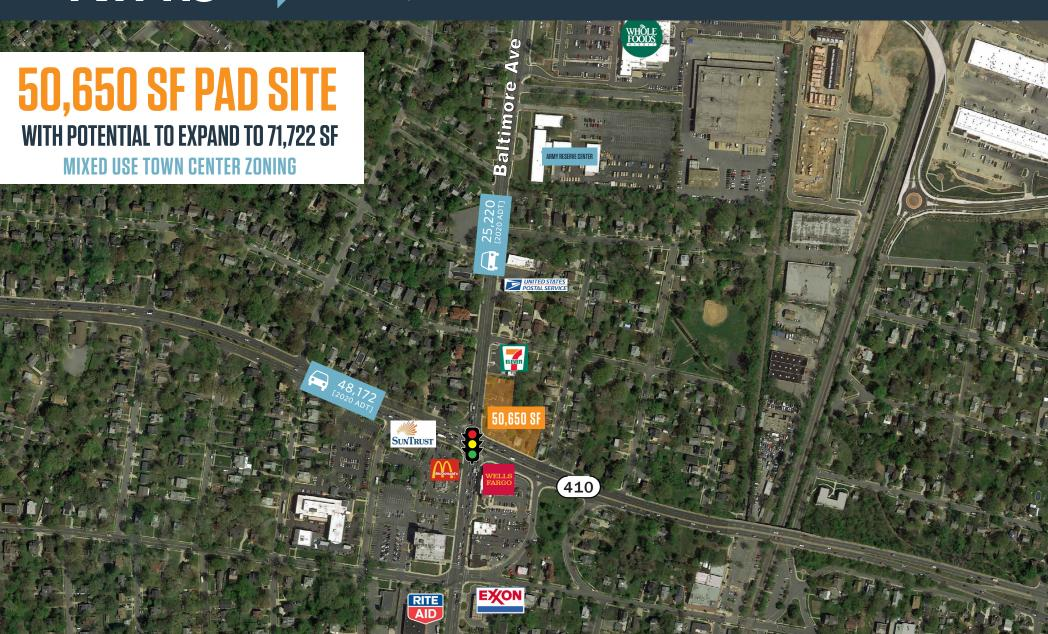
klnb

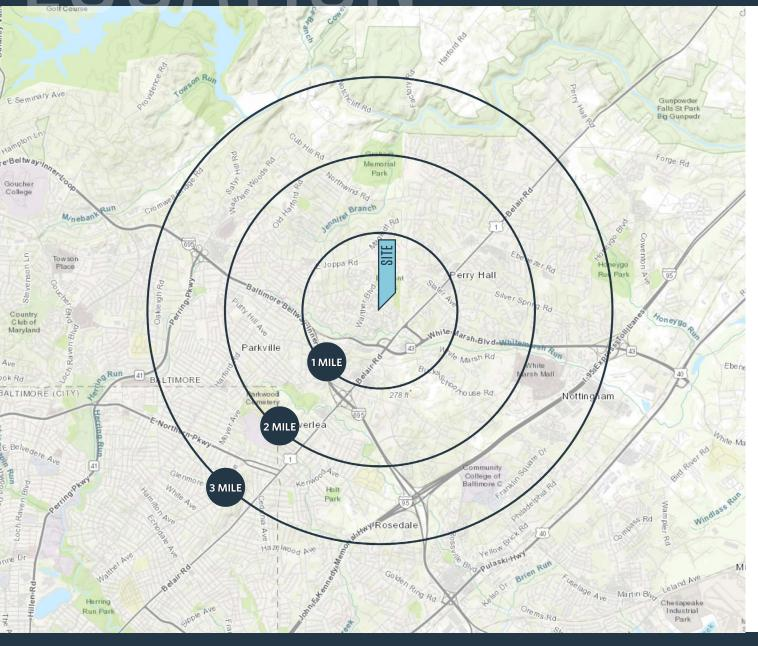
6309 BALTIMORE AVE

RIVERDALE, MD 20703



6309 BALTIMORE AVE

RIVERDALE, MD 20703



DEMOGRAPHICS | 2020:

1-MILE

\$71,794

Population 19,066	181,272	456,071
Daytime Popul 6,958	ation 17,184	41,733
Households 9,509	24,145	49,568
Average HH In	come	

\$83,694

3-MILE

5-MILE

\$84,209

TRAFFIC COUNT | 2020:

Baltimore Avenue	25,220 ADT
410	48,172 ADT

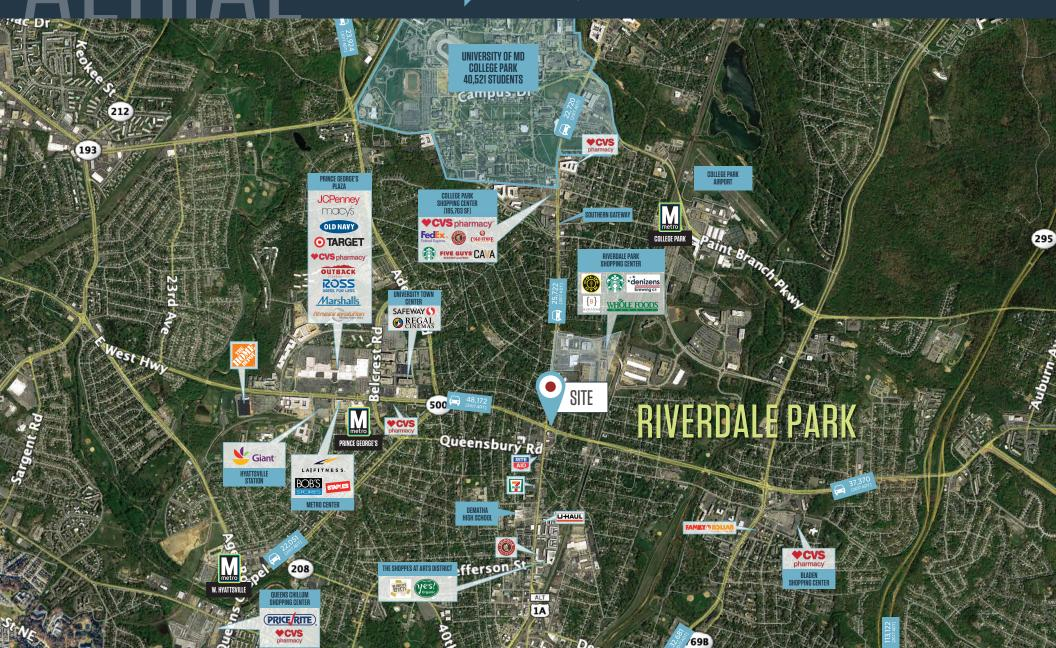
METRO RIDERSHIP | 2020:

Prince George's Plaza Metro	4,374 PPD
College Park -UMD Metro	5,118 PPD

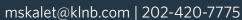


6309 BALTIMORE AVE

RIVERDALE, MD 20703









6309 BALTIMORE AVE kInb RIVERDALE, MD 20703

FOR MORE INFORMATION, PLEASE CONTACT:

MATT SKALET

mskalet@klnb.com 202-420-7775

1130 Connecticut Ave, NW, Suite 600, Washington, DC 20036

kinb.com









CLICK TO VIEW PROPERTY WEBSITE

While we have no reason to doubt the accuracy of any of the information supplied, we cannot, and do not, guarantee its accuracy. All information should be independently verified prior to a purchase or lease of the property. We are not responsible for errors, omissions, misuse, or misinterpretation of information contained herein and make no warranty of any kind, express or implied, with respect to the property or any other matters.