
2201 WISCONSIN AVE NW kInb



JOIN THESE RETAILERS





sweetgreen

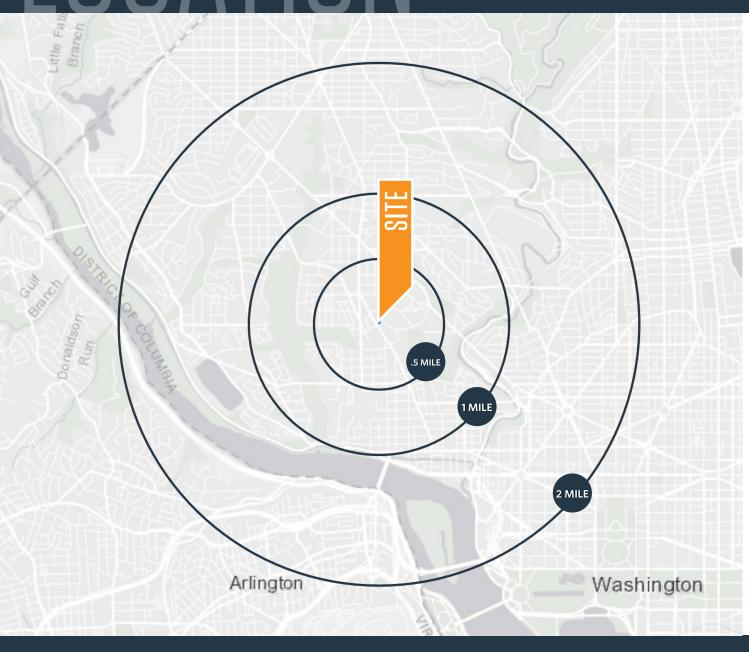




RETAIL FOR LEASE

- Second generation retail space in the heart of Glover Park fronting Wisconsin Avenue
- Garage parking available in building
- Wraparound storefront window
- 85,000 square feet of office and 50 residential units above.
- Walk score: 93 (Walker's Paradise)

2201 WISCONSIN AVE NW WASHINGTON, DC 20007



AVAILABLE SPACE

SIZE	RATE	CONDITION	DELIVERY	
1,713 SF	\$55 PSF	As-Is	Immediate	

DEMOGRAPHICS | 2020:

.b-MILE	I-MILE	2-MILE
Population 8,261	35,679	166,085
Daytime Population 4,243	on 20,422	234,132
Households 3,811	15,435	83,983
Average HH Incom \$201,658	me \$201,675	\$176,484

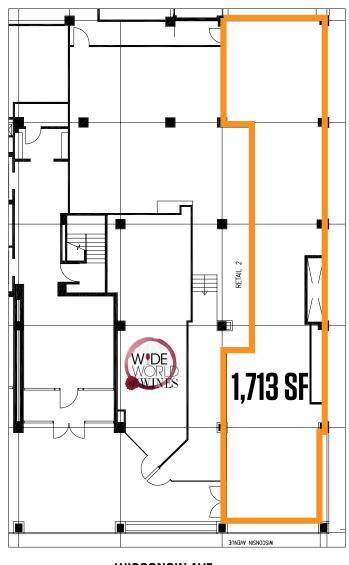
TRAFFIC COUNTS | 2021:

Wisconsin Ave NW 17,400 ADT Walkscore 93 (Walker's Paradise)



OMILE

SITE PLAN J 2201 WISCONSIN AVE NW WASHINGTON, DC 20007





WISCONSIN AVE



2201 WISCONSIN AVE NW

WASHINGTON, DC 20007







2201 WISCONSIN AVE NW kInb

FOR MORE INFORMATION, PLEASE CONTACT:

KELLEY MILLOY

JENNIFER PRICE

kmilloy@klnb.com 202-420-7764

jprice@klnb.com 202-420-7768

1130 Connecticut Avenue, Suite 600, Washington, DC 20036

kinb.com





linkedin.com/company/klnb



CLICK TO VIEW PROPERTY WEBSITE

While we have no reason to doubt the accuracy of any of the information supplied, we cannot, and do not, guarantee its accuracy. All information should be independently verified prior to a purchase or lease of the property. We are not responsible for errors, omissions, misuse, or misinterpretation of information contained herein and make no warranty of any kind, express or implied, with respect to the property or any other matters.