
# kInb

## LARGE VACANCY AT IVY CITY

1401 NEW YORK AVE NE, WASHINGTON, DC 20002



vsalcido@klnb.com | 240-755-2704

mpratt@klnb.com | 202-420-7765



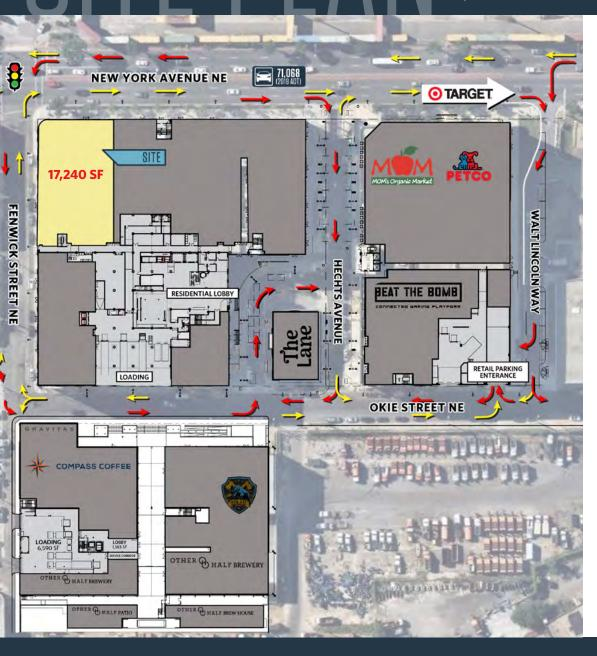
## LARGE VACANCY AT IVY CITY

1401 NEW YORK AVE NE, WASHINGTON, DC 20002



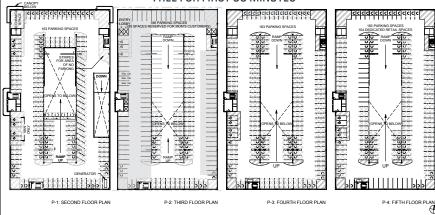


# LARGE VACANCY AT IVY CITY 1401 NEW YORK AVE NE, WASHINGTON, DC 20002



## 630 DEDICATED RETAIL PARKING SPACES (LEVELS P1-P4)

REE ENR EIRST 90 MINITES



### **RESIDENTIAL UNITS**





### 10 MINUTE DRIVE TIME TAPESTRY



APTOPS & LATTES HOUSEHOLDS: 22,852 (21.1%) MEDIAN AGE: 37.4



METRO RENTERS HOUSEHOLDS: 20,323 (18.7%) MEDIAN AGE: 32.5



TRENDSETTERS HOUSEHOLDS: 13,391 (12.3%) MEDIAN AGE: 36.3

### 10 MIN DRIVE 10 MIN WALK









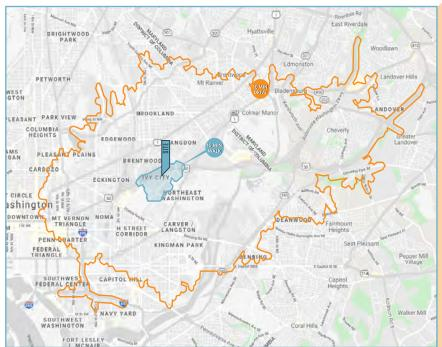




POPULATION	255,196	2,099
DAYTIME POPULATION	252,327	2,012
AVG HH INCOME	\$134,075	\$63,647
EDUCATION	34.7%	31.3%
HOUSEHOLDS	108,447	841

### TRAFFIC COUNTS


NFW YORK AVF. .71,068 ADT



## klnb

### LARGE VACANCY AT IVY CITY

1401 NEW YORK AVE NE, WASHINGTON, DC 20002



CLICK TO VIEW THOI EITH WEBCITE