
klnb

ROCKSHIRE

2401-2429 WOOTTON PKWY, ROCKVILLE, MD 20850, MONTGOMERY COUNTY



NEIGHBORHOOD DRIVERS

4 SCHOOLS WITHIN 1-MILE RADIUS (TOTAL 3.820 STUDENTS)

- Lakewood Elementary School (412 Students)
- Fallsmead Elementary School (525 Students)
- Robert Frost Middle School (972 Students)
- Thomas S. Wootton High School (1,911 Students)

6 PUBLIC PARKS WITHIN 1-MILE RADIUS

ADJACENT TO ROCKSHIRE POOL & COMMUNITY CENTER

NEW RETAIL DEVELOPMENT FOR LEASE

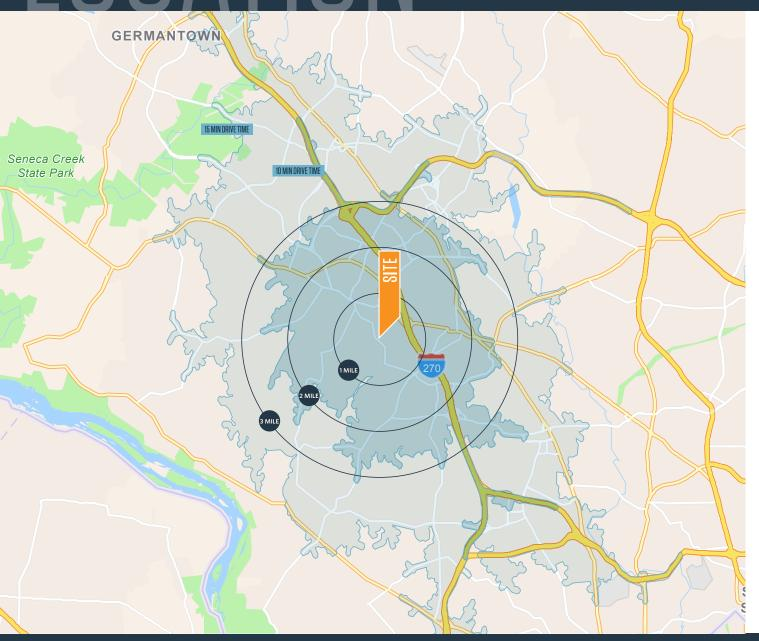
- Neighborhood Serving Retail: Up to 5,200 SF Available at a Traffic Signalized Corner on Wootton Parkway
- Beautifully Programmed Outdoor Dining & Community and Gathering Spaces
- 26 Dedicated Retail Parking Spaces, 30 Common Rockshire Association Parking Spaces plus 25 Street Parking Spaces
- Community Development Plan includes
 31 Single-Unit Detached Dwellings & 29 Townhouses

DEVELOPED BY:



ROCKSHIRE

2401-2429 WOOTTON PKWY, ROCKVILLE, MD 20850, MONTGOMERY COUNTY



DEMOGRAPHICS | 2024:

1-MILE 2-MILE 3-MILE

Population

8,935 46,653 110,578

Daytime Population

10,095 73,092 149,355

Households

2,940 17,867 42,267

Average HH Income

\$257,038 \$213,561 \$217,361

\$ Spent on Restaurant & Other Eating Places

\$27,211,656 \$143,087,319 \$334,597,870

10-MIN DRIVE 15-MIN DRIVE

Population

83,664 285,050

Daytime Population

121,734 369,864

Households

32,950 108,301

Average HH Income

\$206,959 \$193,125

\$ Spent on Restaurant & Other Eating Places

\$254,208,083 \$778,383,746

TRAFFIC COUNTS | 2022:

Wootton Pkwy 15,635 ADT Hurley Ave

5.815 ADT







ROCKSHIRE 2401-2429 WOOTTON PKWY

2401-2429 WOOTTON PKWY, ROCKVILLE, MD 20850, MONTGOMERY COUNTY

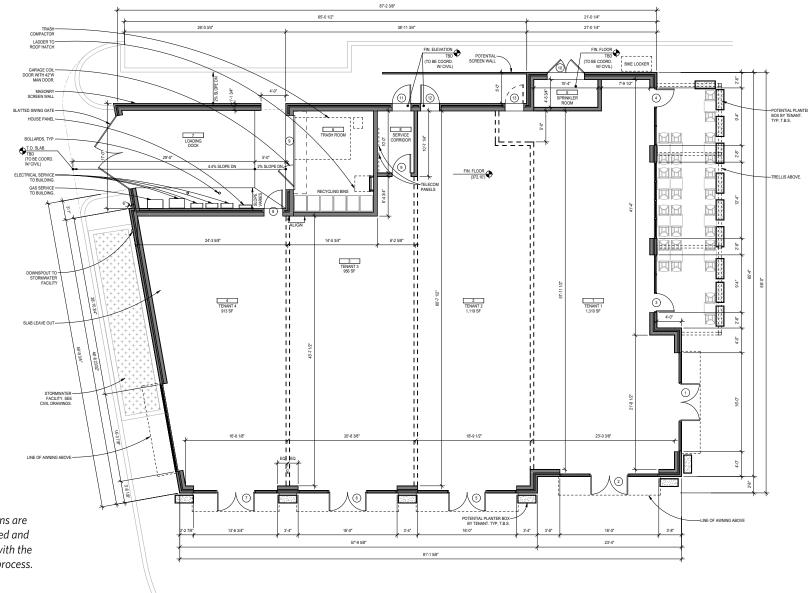


MATT SKALET



ROCKSHIRE 2401-2429 WOOTTON PKWY, ROCKVILLE, MD 20850, MONTGOMERY COUNTY

RETAIL CONCEPTUAL **FLOORPLAN**



NOTES: Space delineated on these plans are conceptual in nature and will be modified and refined as the plans/process progress with the design team, City staff, and the public process.



DEVELOPENDE ROCKSHIRE

2401-2429 WOOTTON PKWY, ROCKVILLE, MD 20850, MONTGOMERY COUNTY



LEGENDS

- 1. Single Family Homes, Typical
- 2. Townhomes, Typical
- 3. Mews with bioretention box
- 4. Bioretention box, typical
- 5. Proposed Community Park
- 6. Retail with Outdoor Dining
- 7. Pedestrian Connection to Millennium Trail
- 8. Pedestrian Connection to Existing Stairs / Walkway to Rockshire Community Center
- 9. Retail Parking
- 10. Existing Berm with Preserved Trees
- 11. Millennium Trail
- 12. Rockshire Community Center Parking

NOTES: Space delineated on these plans are conceptual in nature and will be modified and refined as the plans/process progress with the design team, City staff, and the public process.



DEVELOPINATION PKWY





FOR MORE INFORMATION, PLEASE CONTACT:

MATT SKALET

mskalet@klnb.com 202-420-7775

BEN BECKER

bbecker@klnb.com 202-420-7773

1130 Connecticut Ave, NW, Suite 600, Washington, DC 20036

kinb.com





linkedin.com/company/klnb



facebook.com/KLNBCRE

CLICK TO VIEW PROPERTY WEBSITE

While we have no reason to doubt the accuracy of any of the information supplied, we cannot, and do not, guarantee its accuracy. All information should be independently verified prior to a purchase or lease of the property. We are not responsible for errors, omissions, misuse, or misinterpretation of information contained herein and make no warranty of any kind, express or implied, with respect to the property or any other matters.