

the one-stop spot for all things fabulous

Ideally situated on **Wisconsin Avenue**, this urban and vibrant lifestyle center is the crown jewel of one of the region's most affluent neighborhoods, **Chevy Chase** (Median HH Income: \$217,500).

On-site access to **Friendship Heights Metro Station** (3,368 ADR).

Dynamic mix of exciting **national** and **local boutiques & restaurants**, first-class office space, and luxury residential space.



COMMUNITY-CENTRIC

A community center and park-like public spaces located in high density area

OVER 63K CARS

Pass by the property daily Western Ave - 22,967 VPD | Wisconsin Ave - 27,120 VPD Friendship BLVD - 7,318 VPD | Willard Ave - 5,691 VPD























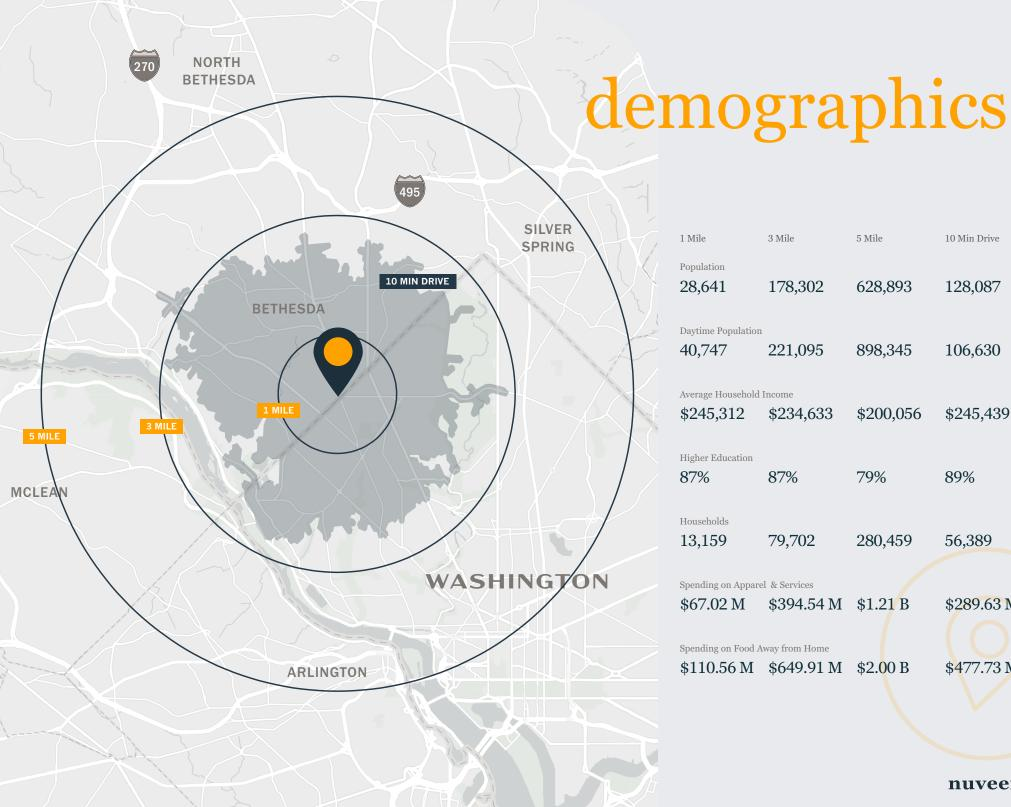
NINA-MCLEMORE

SEPHORA

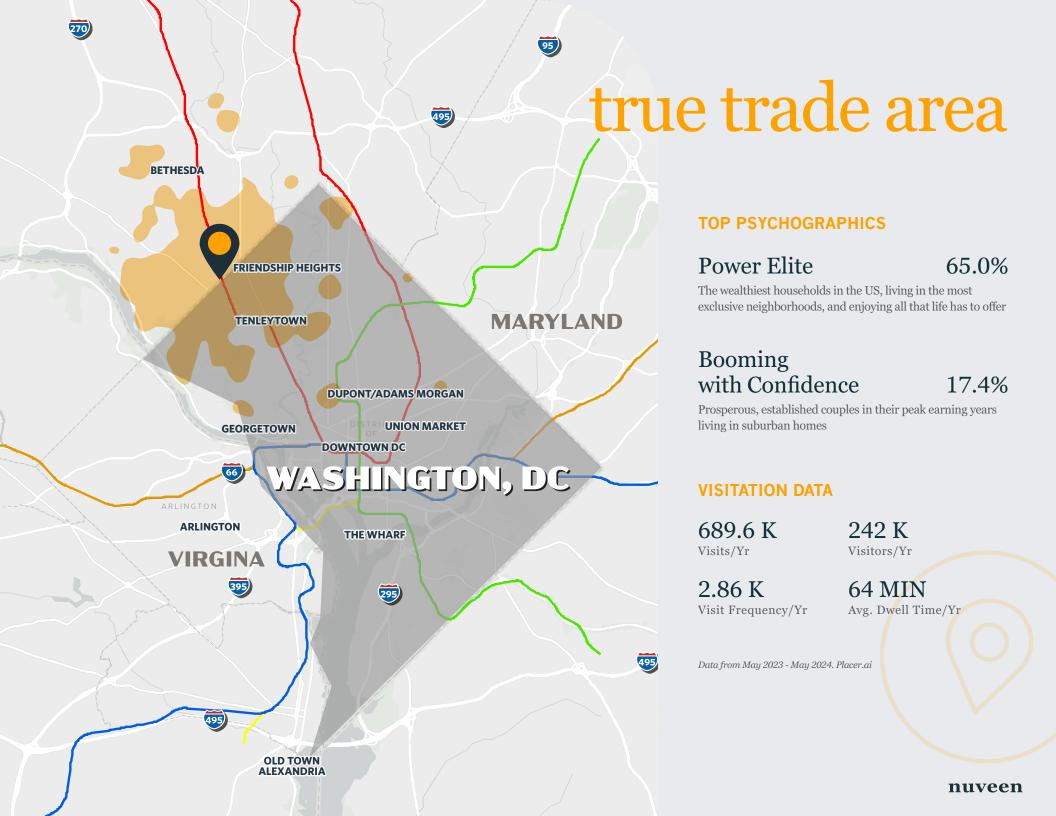
ا را ا

T Mobile





1 Mile	3 Mile	5 Mile	10 Min Drive
Population 28,641	178,302	628,893	128,087
Daytime Population 40,747	221,095	898,345	106,630
Average Household \$245,312	Income \$234,633	\$200,056	\$245,439
Higher Education 87%	87%	79%	89%
Households 13,159	79,702	280,459	56,389
Spending on Appare \$67.02 M		\$1.21 B	\$289.63 M
Spending on Food A \$110.56 M	way from Home \$649.91 M	\$2.00 B	\$477.73 M





JENN PRICE jprice@klnb.com 202.420.7768

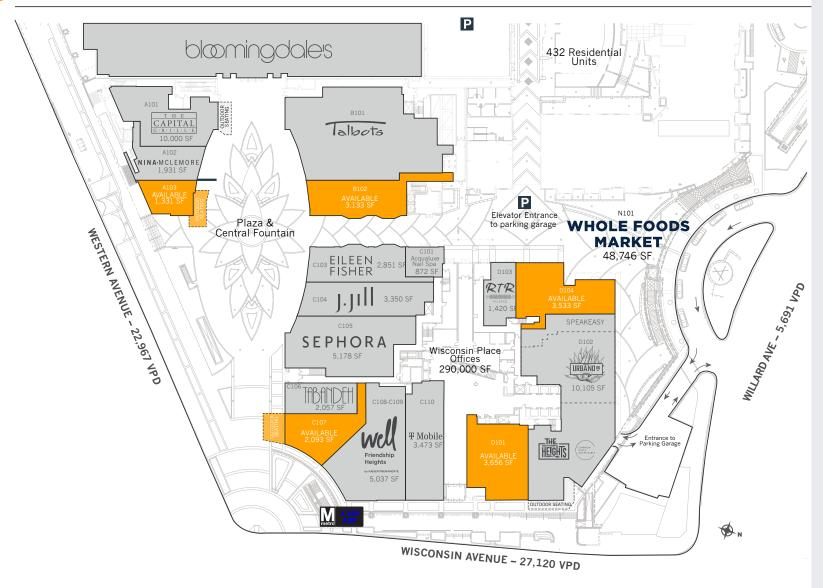
KIM STEIN kstein@klnb.com 202.652.2338 MATT SKALET mskalet@klnb.com 202.420.7775 KELLY ATKINSON katkinson@klnb.com 202.420.7762



nuveen

site plan

FRIENDSHIP BLVD - 7,318 VPD



the shops at wisconsin place

contact

JENN PRICE

jprice@klnb.com 202.420.7768

MATT SKALET

mskalet@klnb.com 202.420.7775

klnb

KIM STEIN

kstein@klnb.com 202.652.2338

KELLY ATKINSON

katkinson@klnb.com 202.420.7762

nuveen

