1003 - 1015 Old Philadelphia Road, Aberdeen, MD 21001 Harford County



PROPERTY HIGHLIGHTS:

• Total SF Available: 9,000 - 130,250 SF

• Max Contiguous: 48,000 SF

• Clear Height: 19' - 26'

• Loading: Dock and drive-In loading

• Sprinkler: Wet

• Lighting: LED

• **Zoning:** M2 - Heavy Industrial

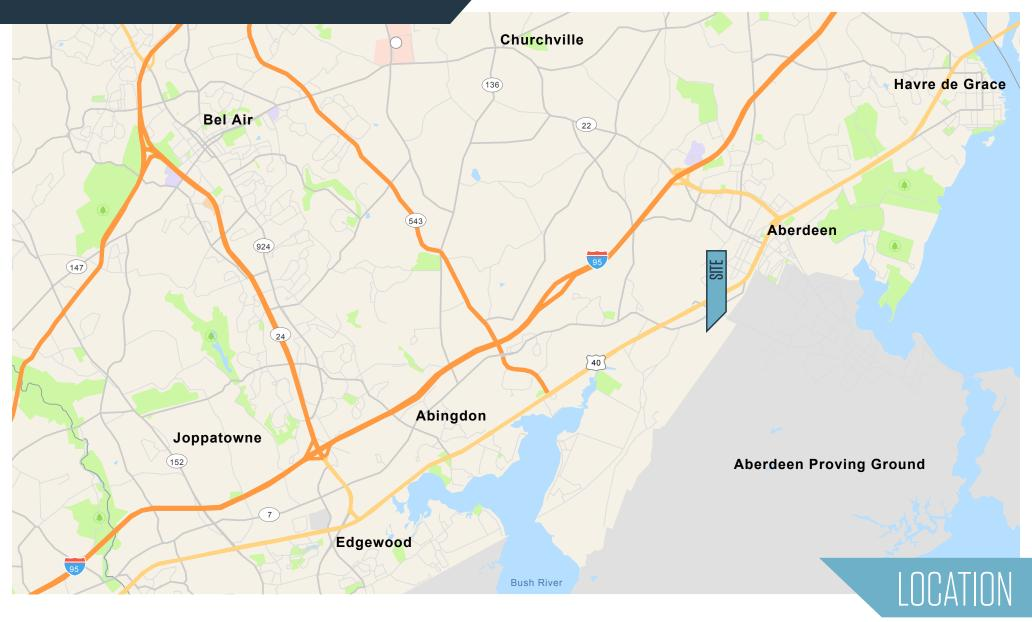
 Access: Easy access to all points via Route 40 and I-95

• Rental Rate: \$7.50 - \$10.00/SF NNN

• Operating Expenses: \$1.65/SF - 2025 estimate

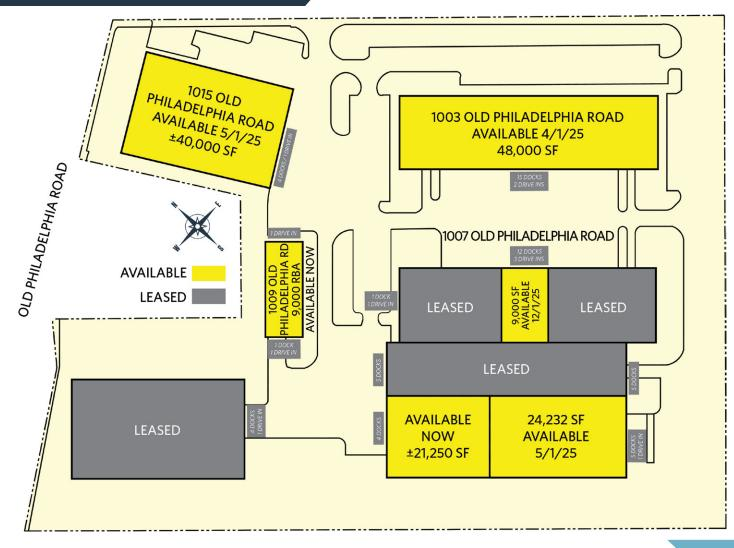


1003 - 1015 Old Philadelphia Road, Aberdeen, MD 21001 Harford County





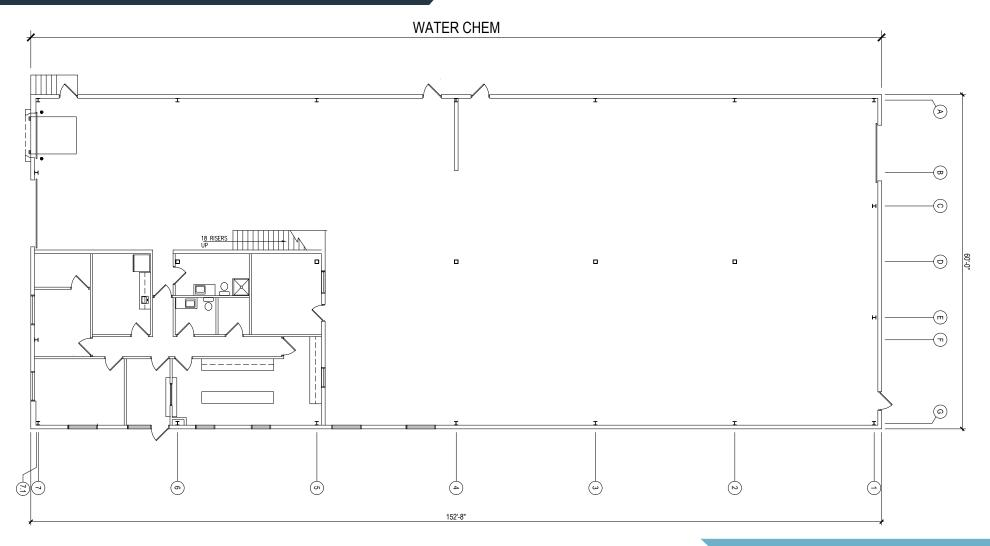
1003 - 1015 Old Philadelphia Road, Aberdeen, MD 21001 Harford County



SITE PLAN



1003 - 1015 Old Philadelphia Road, Aberdeen, MD 21001 Harford County



1009 FLOOR PLAN



1003 - 1015 Old Philadelphia Road, Aberdeen, MD 21001 Harford County

CLICK TO VIEW PROPERTY WEBSITE

For More Information, Please Contact:

Peter Dudley

pdudley@klnb.com 443-632-2064 Christopher Wright

cwright@klnb.com 443-914-2600

100 West Road, Suite 505 Baltimore, MD 21204

kInb.com



instagram.com/klnbcre



linkedin.com/company/klnb



facebook.com/KLNBCRE

While we have no reason to doubt the accuracy of any of the information supplied, we cannot, and do not, guarantee its accuracy. All information should be independently verified prior to a purchase or lease of the property. We are not responsible for errors, omissions, misuse, or misinterpretation of information contained herein and make no warranty of any kind, express or implied, with respect to the property or any other matters.

